

Chairman and CEO Letter
Our purpose, business and contribution

Business development

Sustainability report

Corporate governance report

Compensation report

Financial report Straumann Group

Financial report Straumann Holding

Appendix

# **ABOUT THIS REPORT**

This report presents our financial and non-financial performance for 2022, using an integrated approach.

We have aligned our purpose, vision and mission as well as strategy within a comprehensive report which is vastly structured according to our sustainability framework. We report on our impacts and performance against the GRI Sustainability Reporting Standards, the Sustainability Accounting Standards Board (SASB) and the UN Sustainable Development Goals (SDGs). Since 2010, we have also been sharing our progress with CDP (formerly the Carbon Disclosure Project). Our report complies with the SIX Swiss Exchange Directive on Information relating to Corporate Governance.



#### **MSCI** rating

Top 19% within Health Care Equipment and Supplies peer group



## ISS PRIME rating

within our industry peer group Rank 2



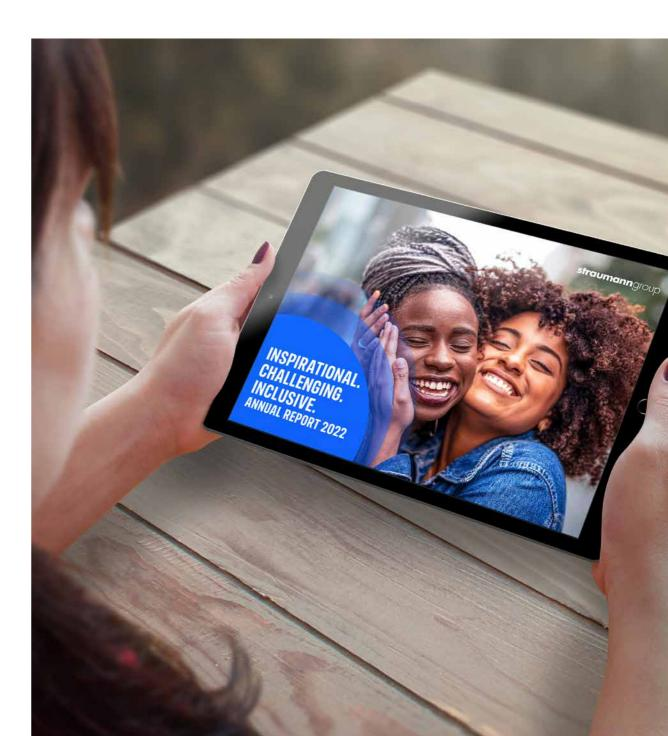
## Sustainalytics risk exposure

strong management

22.2 medium risk



CDP R





Chairman and CEO Letter

Our purpose, business and contribution

Business development

Sustainability report

Corporate governance report

Compensation report

Financial report Straumann Group

Financial report Straumann Holding

Appendix

# **HIGHLIGHTS**

Revenue in CHF

2.3<sub>bn</sub>

**Smiles impacted** 



**Employees** 

>10 400



3

Organic revenue growth

**15.7**%

**Employee engagement score** 



**Leadership positions** 



**Core EBIT margin** 

26.0%

Employees say they have good opportunities to grow and learn

**76**%



Return on capital employed

**35.1**%

Dividend per share in CHF

Renewable electricity



GHG emissions (Scope 1 + 2) t CO<sub>2</sub>e per employee



1 Following share split 1:10 in 2022, and subject to AGM approval





Chairman and CEO Letter

Our purpose, business and contribution

Business development

Sustainability report

Corporate governance report

Compensation report

Financial report Straumann Group


Financial report Straumann Holding

Appendix

# PERFORMANCE BY REGION

Performance across all regions was strong, with EMEA being the Group's largest revenue contributor. With more than 20% organic growth the region crossed the one billion Swiss franc mark in 2022.

Asia Pacific also showed solid growth except for China, where patient flow was impacted by pandemic-related restrictions and the Chinese volume based procurement initiative (VBP) which caused treatment delays.







Chairman and CEO Letter

**straumann**group

Our purpose, business and contribution

Business development

Sustainability report

Corporate governance report

Compensation report

Financial report Straumann Group

Financial report Straumann Holding

Appendix

# **KEY FINANCIAL PERFORMANCE**

Cash flow and investments

more on p. 40

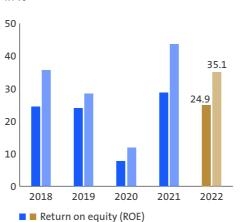
in CHF million



Return

more on p. 48

in %



■ Return on capital employed (ROCE)

Total shareholder return

more on p. 49

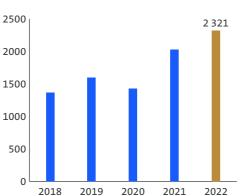
in %



Revenue

more on p. 39

in CHF million



Operating and net profit

more on p. 39 in CHF million

800 700 603 600 482 500 400 300 200 100 2018 2019 2020 2021 2022 ■ ■ Operating profit (EBIT) ■ Net profit

#### Market capitalization in CHF

16.8hn